

# Assessment Report Sample Candidate



Swift Analysis Aptitude-Rx

### Contents

Introduction to Assessment Report
Total Score4
Aptitude & Pace Information5
Improving Abilities
Online Test Access Summary (For Assessor Use)7

# About this Report

This report is based upon Swift Analysis Aptitude, an online test of the ability to reason with information presented in verbal, numerical and diagrammatic formats.

The results are based on a comparison with an international group of over 13,000 professionals and managers. The results in this report are presented on a 1 to 10 Sten scale, where 1 indicates low performance and 10 indicates high performance on the test. The margin of error that should be allowed before concluding that there is a difference between scores is indicated by the diamond shape.

When reading this report, please remember that it is based on the information gained from the test completion only. It describes performance on this particular test, rather than performance at work or study. Research suggests that ability tests can be powerful predictors of successful performance in study and work activities.

The information contained in this report is confidential and every effort should be made to ensure that it is stored in a secure place.

The information contained within this report is likely to provide a valid measure of aptitude for 12 to 24 months.

The report is based on the results of the online test that the respondent was invited to complete under unsupervised conditions. The identity of the actual respondent has not been verified by a test administrator. Further testing under supervised conditions is recommended for high-stake decision making.

This report was produced using Saville Assessment software systems and has been generated electronically. Saville Assessment do not guarantee that it has not been changed or edited. We can accept no liability for the consequences of the use of this report.

The application of this test is limited to Saville Assessment employees, agents of Saville Assessment and clients authorised by Saville Assessment.

## Introduction to Assessment Report

This report provides feedback on the responses of Sample Candidate to the Swift Analysis Aptitude test.

### **Total Score**

This test measures verbal, numerical and diagrammatic analysis, which are important in the world of work for a variety of roles. This section of the report provides a total test score relative to the comparison group: Professionals & Managers (INT, IA, 2021)

The Total Score indicates how well Sample Candidate has performed overall on the test.

### Aptitude Area Sub-Scores

The sub-scores provide information on how Sample Candidate performed on each of the aptitude sub-tests. The pattern of results indicates relative strengths and weaknesses across the following areas of aptitude:

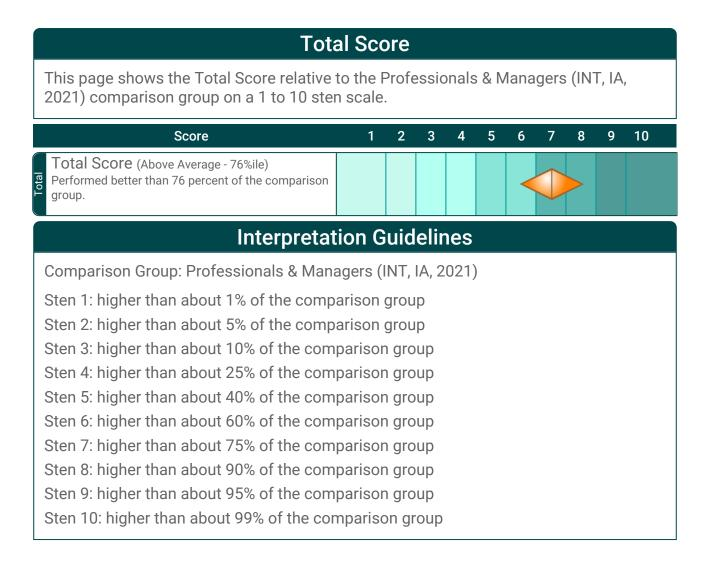
**Verbal** - assesses the ability to understand, interpret and evaluate written information.

**Numerical** - assesses the ability to understand, interpret and evaluate numerical data.

**Diagrammatic** - assesses the ability to analyse diagrams, sequences and transformations.


#### Aptitude & Pace Comparison

Aptitude and pace scores are shown for each of the areas in the test. These scores are compared in a graph using a 1 to 10 sten scale, with the sten values given in brackets. The pace score is based on the candidate's response time for the questions they completed compared to the average response time for the same questions. Pace is shown from slow at the bottom of the graph to fast at the top. Aptitude runs from low on the left of the graph to high on the right.

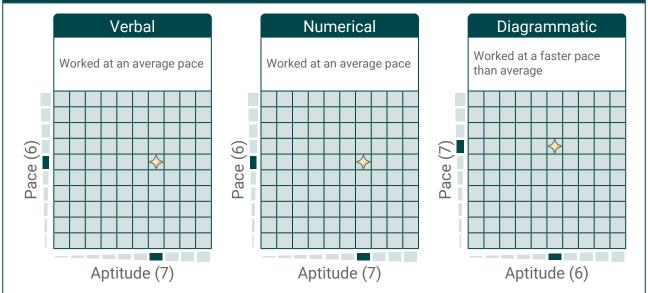


# **Aptitude & Pace Information**

This page displays aptitude and pace information for each of the areas in the test relative to the Professionals & Managers (INT, IA, 2021) comparison group.



# Aptitude & Pace Comparison



# **Improving Abilities**

Some tips for improving abilities are provided below:

### Verbal

- When you read newspapers and articles, try to establish the main points.
- Look up the meaning of unfamiliar words.
- Read passages of text and pick out the key details.
- Compare written arguments, looking for similarities and differences between them.
- Look at something you have written and rewrite it more concisely.

### Numerical

- When you read newspapers and reports, pay attention to numerical information.
- Complete calculations both with and without a calculator.
- Look for differences such as percentage changes in numerical trends.
- Check calculations done by others.
- Take on responsibilities which involve working with numbers.

### Diagrammatic

- Examine diagrams in books and newspapers.
- Study flowcharts of processes and procedures.
- · Improve your logic by solving puzzles.
- Try to clarify different types of relationships within diagrams.
- Create diagrams in order to illustrate sequences of events.

# **Online Test Access Summary (For Assessor Use)**

This section of the report provides additional information about the test completion.

Initial Access: 01/02/2023 (11:52 GMT) Responses Saved: 01/02/2023 (12:10 GMT) Language: English (United Kingdom) Administrator Resets: 0 Candidate Aborts: 0 Time Adjustment: None